

Technical Data Sheet

Isotemp™ Ultra-Low Temperature Freezer

Upright Model Release - 81

Thermo Fisher Scientific, Asheville, North Carolina

١	И	n	d	el	N	um	ber	

	F۷			

Application, Rating and Electrical Data						
Application	Storage of General (non-flammable) Laboratory Materials					
Storage Volume	19.4 cu. ft. (549 liters), 400 Standard 2" Boxes					
Temperature Rating	-50°C to -86°C					
Electrical Power	230V, 50 Hz, 1 Phase					
Instrument Rated Current	5.3 AMP					
Building Supply Rating	10.0A (min) dedicated grounded circuit					
Power Plug / Power Cord	Country Dependant plug / IEC Cords, 10 ft (3.05 m)					
Agency Listings	UL, cUL, CE					
Application Environment	Non-Corrosive, Non-Flammable, Non-Explosive					
Application Environment	Indoor Use Only, Ventilated 15° C - 32° C (59° F - 90° F)					

Dimensions and Construction								
Interior Dimensions (H x D x W)	51.2 x 28.3 x 23.1 in. (1300 x 719 x 587 mm)							
Exterior Dimensions (H x D x W)	78 x 38.6 x 32.5 in. (1981 x 980 x 826 mm)							
Shipping Dimensions	83.12 x 42.75 x 36.23 in. (2111 x 1086 x 920 mm)							
Shipping Weight / Net Weight	687 lbs. (312 kg) / 595 lbs. (270 kg)							
Insulation	Vacuum Insulation Panels with High-Density Water-Blown Polyurethane Foam							
Door Seal	Silicone-Based Gasket Seal with Electrical Door Perimeter Heater							
Shelves	4 Stainless Steel Adjustable Shelves in 1" (25mm) Increments							
Shelf Capacity	Max. Capacity per Shelf: 165 lbs. (73.4 kg)							
Interior / Exterior Material	Painted Steel (Stainless Steel Option) / Painted Steel							
All-Direction Casters	Standard with Locks							
Other Options	LN2 or CO2 Backup System, Chart Recorder							

Electrical System Configuration						
Тор						
(Rear) Main Circuit Breaker						
7-segment Display with Capacitive Touch Screen Buttons						
Yes						
High Temp Cutout Switch, Current, Logic protection						
Single RTD (1000 ohm Platinum RTD)						
RS485/4-20mA output/Dry Contacts						
Fully Adjustable						

Refrigeration Configuration							
Refrigeration System	Two Stage Cascade System						
Compressor/Number	Industrial Rated, Hermetically Sealed / 2						
Compressor Capacity*	559 W						
Condenser Type	Enhanced Micro-Channel and Forced-Air Cooled						
Expansion Device	Capillary Tube						
Evaporator Type	Enhanced Cold Wall Design						
Defrost Method	Manual Defrost						
Refrigerant (1st/2nd Stage)	R290 / R170+R290 Mix						
Environmental Effects	GWP: 3 (R290), 6 (R170)						
Liiviioiiiielitai Liiects	ODP: 0 (R290); 0 (R170)						
Flammable	Yes						



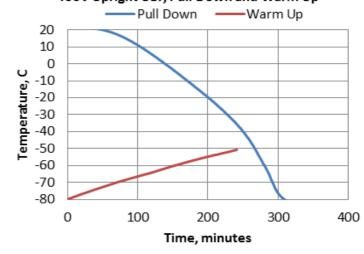
Typical Performance Characteristics in 20 °C Ambient

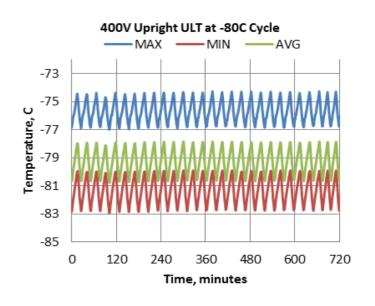
Sound (dBa)	51.3
1-min Door Opening Recovery to -75°C (min)	17
Average Uniformity at -80°C (°C)	5.6
Average Stability at -80°C (°C)	2.9
Pull Down Time (to -80°C) (hrs)	5.4
Warm Up Time (-80°C to -50°C) (min)	241

Peak Variation from Setpoint (°C)

+5.7 / -2.9

400V Upright ULT, Pull Down and Warm Up





¹⁾ Performance is nominal and individual units may vary.

Freezer performance will differ due to product amount, product size and operating conditions.

Continuous product enhancements may, without notice, result in amendments or omissions to this specification. Fisher Scientific cannot accept responsibility for damage, injury, loss or expenses resulting from misapplication of the information herein.

^{*} Manufacturer measured compressor capacity taken at standard -35°C/45°C (Evap/Cond) condition.

^{© 2019} Thermo Fisher Scientific Inc. All rights reserved. All trademarks are the property of Thermo Fisher Scientific Inc. and its subsidiaries. Specifications, terms and pricing are subject to change.
Not all products are available in all countries. Please consult your local sales representative for details.



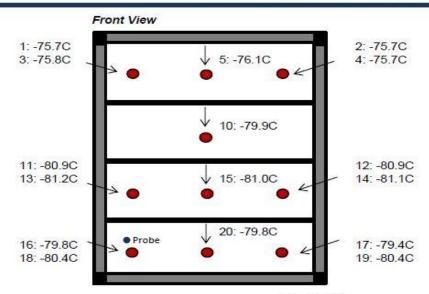
Typical Cabinet Temperature Map ULT 400, 3 Inner-Shelves + Base, Single Outer Door

Temperatures are averages during > 12 cycles after reaching a setpoint of -80C

Top View of Shelves

REAR M5 FRONT M1 M2 M10 M13 M14 M15 M12 M11 M18 M19 M20 M16 M17

Cabinet Average: -79.2 C Probe Average: -80.0 C Peak Variation: +5.7 C / -2.9 C

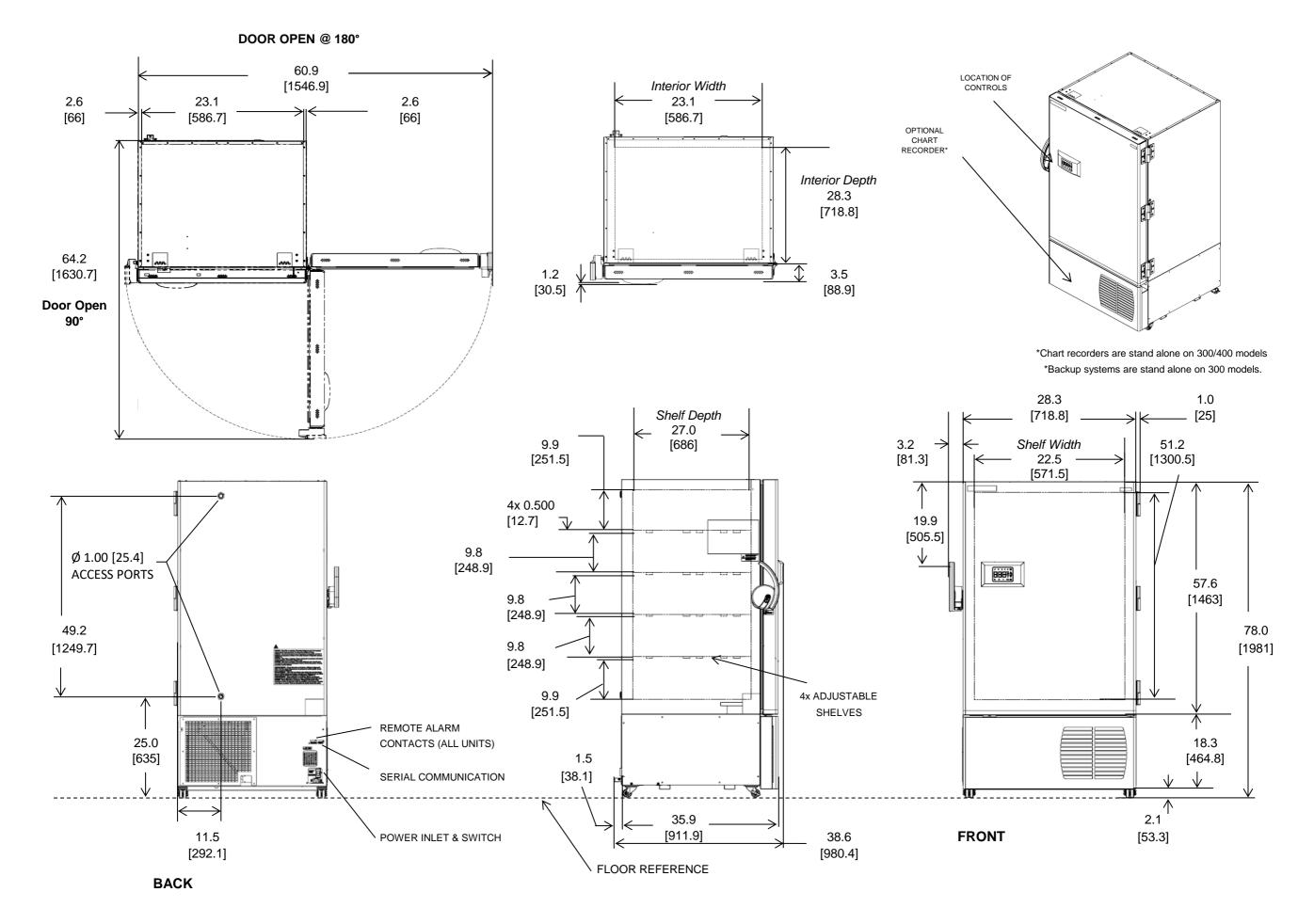


19554-BA-T41

	M1	M2	M3	M4	M5	M10	M11	M12	M13
Avg	-75.7	-75.7	-75.8	-75.7	-76.1	-79.9	-80.9	-80.9	-81.2
Max	-74.3	-74.3	-74.5	-74.5	-74.7	-78.2	-79.8	-79.7	-79.9
Min	-77.1	-77.1	-77.2	-77	-77.7	-81.6	-82.4	-82.3	-82.9

	M14	M15	M16	M17	M18	M19	M20
Avg	-81.1	-81	-79.8	-79.4	-80.4	-80.4	-79.8
Max	-79.8	-79.8	-78.6	-78.1	-79	-78.6	-78.7
Min	-82.9	-82.4	-81.4	-81.1	-82.3	-82.4	-81.5

Thermo Fisher Scientific Proprietary and Confidential



NOTE: DUAL DIMENSION IS INCH OVER METRIC



5 Inner Doors Single Outer Door Top Mount Controls